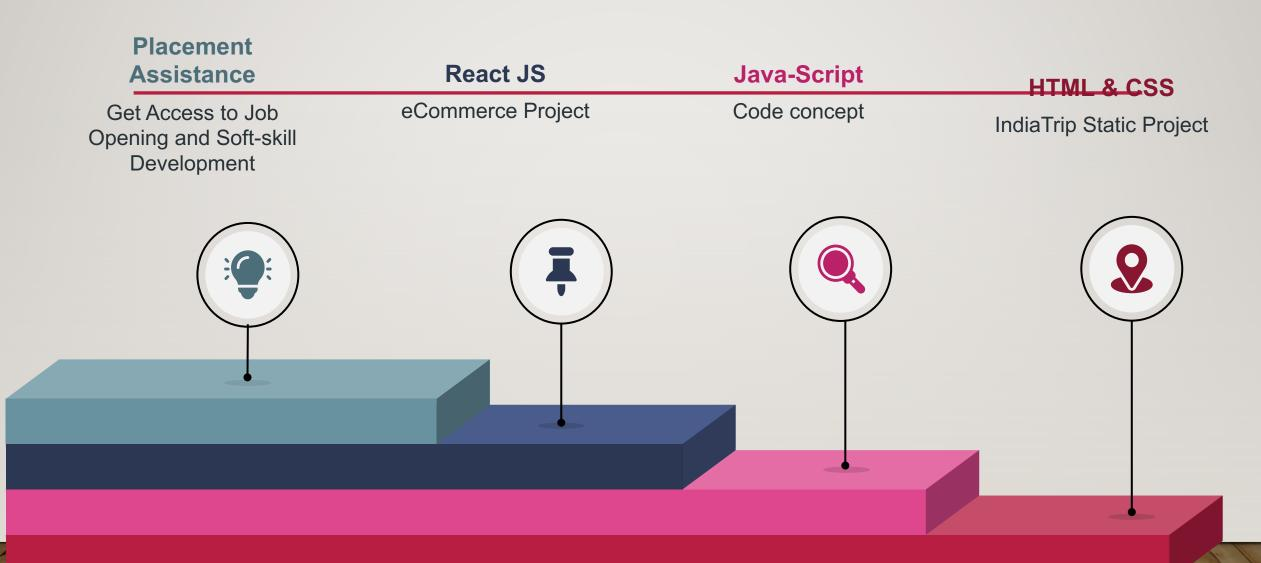
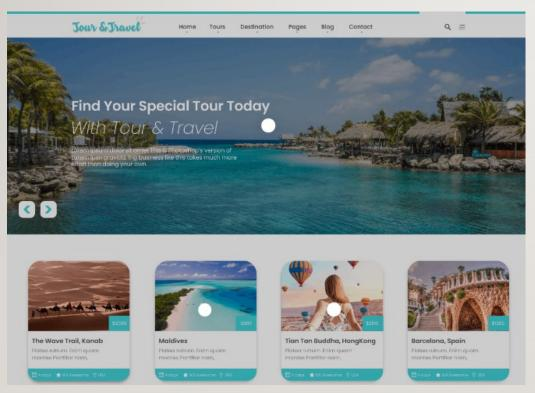


SMART GOALS FOR FRONTEND DEVELOPER



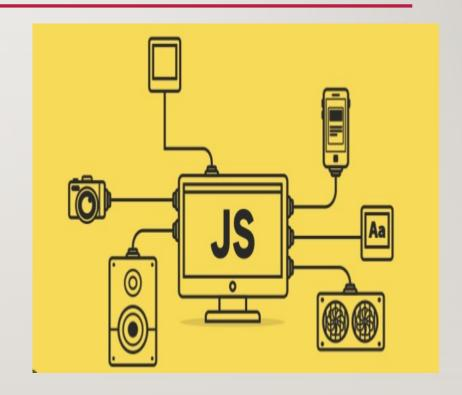
INDIATRIPSTATIC (REAL LIFE PROJECT)



- Build a responsive static front end for IndiaTripStatic, an AirBnB-like travel planning website, and learn HTML, CSS, Bootstrap and more.
- Master HTML elements, tags, and attributes by using them to structure the web pages of IndiaTripStatic.
- Learn CSS and its layout options like Grid, Flexbox by utilizing them to enhance the layout and position of various elements on the web page.
- Learn Bootstrap by using it to design a responsive web page.

INTRO TO PROGRAMMING IN JAVASCRIPT

- Start learning JS Syntax, Loops and conditionals, Arrays, Objects, Strings and ES6 features
- Pure Function, Hoisting, Closure, Currying, Local Storage, Session Storage, Cookies
- Object Destructing, Array Destructing, Event loop,
- Array method (Push, Pop, Slice, Splice, Map, Filter, Find, reduce)
- pre-requisite for the React JS Development Module.




E-COMMERCE FRONTEND USING REACT



- Get started with React components and props to create a modular single-page frontend application (SPA)
- Dive deep into React component state and lifecycle management.
- Web Pack, JSX, State & Props
- Class & Functional Component,
- · Add React events and event binding.
- Implement frontend routing and React routes in E-Commerce.
- Optimize API calls by implementing debouncing for the search feature.
- State management libraries Redux with Saga middleware

FRONTEND DEVELOPER INTERVIEW PREPARATION



- Refine your learning's from previous Sprints and practice for you to crack an entry level Frontend (React) Developer interview
- Practice multiple timed mock assessments
- Perfect the art of cracking interviews through multiple sessions
- Prepare to defend every single keyword added to your resume
- Practice common frontend interview questions
- Apply your learning's in React from E-Commerce for Interview Preparation

